

# **Kee Walk Operation & Maintenance Manual**





# **Kee Walk Overview**







#### INTRODUCTION

Working on roofs can be extremely dangerous, especially in wet or wintry conditions.

Kee Walk® System provides a safe, anti-slip, level walking surface for means of access to and across roofs. It provides a demarcation route which protects the roof membrane from unnecessary foot traffic and potential damage.

#### **APPLICATION**

Ideal for use on flat, barrel and sloping roofs, the system's step and traverse options allow access to be created for virtually any roof configuration from  $0^\circ$  to  $35^\circ$ 

#### **DESIGN & INSTALLATION**

The modular system provides a simple approach using standard pre-assembled 1.5 & 3m (5' & 10') lengths joined together by a 100mm (4") long straight connector which attaches to the bearer bars. All units are standard 625mm (24.6") wide.

The product can be installed in a longitudinal or transverse configuration to suit the required roof membrane. In the case of a transverse requirement the walkway is mounted on to a sub frame fixed to the roof. The two sections are joined via a hinge with hinged brackets at the rear of the assembly. The unique rotating cam arms allow the units to be easily adjusted to the correct angle to ensure the walkway is level.

Steps are also pre-assembled in 1.5 and 3m (5' & 10') lengths. They can be either free standing or fixed to the roof covering and have an open design to ensure water drains away efficiently. Standard stair treads are 225mm (8.85") going.

The unique rotating cam arms allow the stair units to be easily adjusted to the correct angle to ensure a regular rise and going.

Standard components are available for:0° to 10° | 10° to 15° | 15° to 25° | 25° to 35°

#### CERTIFICATION

CE approved to EN 516 Class1-C (Prefabricated Accessories for Roofing – Installations for roof access – Walkways, treads and steps). Fire Rated to Class HB of UL94 (Harmonised with ISO 9772). Slip Resistant Compliant to BS 4592.

#### **LEGISLATION**

The Company designs and manufactures its equipment to the highest standards. The Kee Walk® System has been designed to ensure compliance with a number of regulations including:-

HSG 33 Health & Safety in Roof Work

Construction (Design and Management Regulations)

Work at Height Regulations

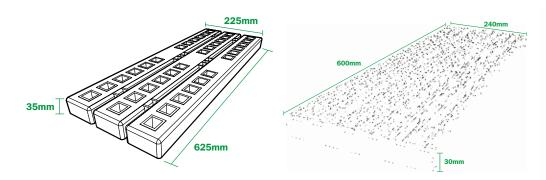
Construction (Health, Safety and Welfare) Regulations

Workplace (Health, Safety and Welfare) Regulations



# **Kee Walk Sections**





#### **KEE WALK TREAD - NYLON WW1000 - ALUMINIUM W100A**

Manufactured in high grade nylon/aluminium incorporating raised textured sections. Open tread design ensures water drains away.

Deflection criteria - 1.5kN applied over an area 100mm x 100mm. Deflection not to exceed 15mm or 1/100 of the span, whichever is the lesser high grade nylon. Material: High grade nylon Net weight: 1.63kg. Aluminium Net weight: 1.73kg



#### **KEE WALK STEPS**

3m - 5° to 10° - KWM11 | 1.5m - 5° to 10° - KWM12 | 3m - 10° to 15° - KWM13 1.5m - 10° to 15° - KWM14 | 3m - 15° to 25° - KWM15 | 1.5m - 15° to 25° - KWM16 3m - 25° to 35° - KWM17 | 1.5m - 25° to 35° - KWM18


Pre-assembled in 1.5m or 3m units. Hinged bracket at rear. Rotating Cam Arm at front. Material: Aluminium & High grade nylon. Deflection criteria - 1.5kN applied over an area 100mm x 100mm. Deflection not to exceed 15mm or 1/100 of the span, whichever is the lesser. Net weight kg/m: 5-10° 13.33kg/m | 10-15° 14.67kg/m | 15-25°14.67kg/m | 25-35°14.67kg/m



#### **KEE WALK TRAVERSE UNIT**

 $3m - 0^{\circ}$  to  $5^{\circ}$  - KWM1 | 1.5m - 0° to 5° - KWM2 |  $3m - 5^{\circ}$  to  $10^{\circ}$  - KWM3 1.5m - 5° to  $10^{\circ}$  - KWM4 |  $3m - 10^{\circ}$  to  $15^{\circ}$  - KWM5 | 1.5m -  $10^{\circ}$  to  $15^{\circ}$  - KWM6  $3m - 15^{\circ}$  to  $35^{\circ}$  - KWM7 |  $1.5m - 15^{\circ}$  to  $35^{\circ}$  - KMW8

Pre-assembled in 1.5m or 3m units. Hinged bracket at rear. Rotating Cam Arm at front. Material : Aluminium & High grade nylon. Deflection criteria - 1.5kN applied over an area 100mm x 100mm. Deflection not to exceed 15mm or 1/100 of the span, whichever is the lesser. Net weight kg/m :  $0.5^{\circ}$  8kg/m |  $5.7.5^{\circ}$  12kg/m |  $7.5-12.5^{\circ}$  12.66kg/m |  $15-35^{\circ}$ 14.66kg/m



#### **KEE WALK LONGITUDINAL UNIT**

3m - Module - KWM9 1.5m - Module - KWM10

Pre-assembled in 1.5m or 3m units. 12 treads per 3m section.

Material : Aluminium & High grade nylon. Deflection criteria - 1.5kN applied over an area 100mm x 100mm. Deflection not to exceed 15mm or 1/100 of the span, whichever is the lesser. Net weight kg/m :  $0.5^{\circ}$  8.67kg/m



# **Kee Walk Fixing Components**





### **KEE WALK FIXING PACK STEPS/TRANSVERSE (Profile)**

3m - Module - WFP1 Net weight : 0.3kg 1.5m - Module - WFP2 Net weight : 0.25kg Material : Galvanised steel to BS EN ISO 1461

### **KEE WALK FIXING PACK LONGITUDINAL (Profile)**

3m - Module - WFP3 Net weight: 0.36kg 1.5m - Module - WFP4 Net weight: 0.3kg Material: Galvanised steel to BS EN ISO 1461

## **KEE WALK FIXING PACK STEPS/TRANSVERSE (Standing seam)**

3m - Module - WFP5 Net weight: 1.44kg 1.5m - Module - WFP6 Net weight: 1.02kg Material: Galvanised steel to BS EN ISO 1461

# **KEE WALK FIXING PACK LONGITUDINAL (Standing seam)**

3m - Module - WFP7 Net weight: 2.07kg 1.5m - Module - WFP8 Net weight: 1.44kg Material: Galvanised steel to BS EN ISO 1461

#### **KEE WALK JOINER FIXING - WFP9**

Material: Material: Galvanised steel to BS EN ISO 1461 Net weight: 0.18kg

# **KEE WALK FIXING SPARES - WFP10**

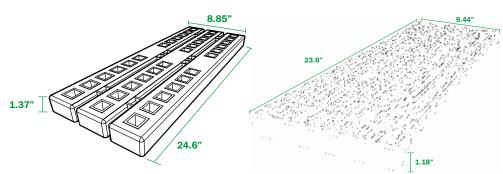
Material: Material: Galvanised steel to BS EN ISO 1461 Net weight: 4.05kg.





# **Kee Walk System**





### **KEE WALK TREAD - NYLON WW1000 - ALUMINIUM W100A**

Manufactured in high grade nylon/aluminium incorporating raised textured sections. Open tread design ensures water drains away.

Deflection criteria - 337lb applied over an area 4" x 4". Deflection not to exceed 0.59" or 1/100 of the span, whichever is the lesser high grade nylon.

Material: High grade nylon Net weight: 3lb 10oz. Aluminium Net weight: 3lb 13oz.



#### **KEE WALK STEPS**

10' - 5° to 10° - KWM11 | 5' - 5° to 10°- KWM12 | 10' - 10° to 15° - KWM13 5' - 10° to 15° - KWM14 | 10' - 15° to 25° - KWM15 | 5' - 15° to 25° - KWM16 10' - 25° to 35° - KWM17 | 5' - 25° to 35° - KWM18


Pre-assembled in 5' or 10' units. Hinged bracket at rear. Rotating Cam Arm at front. Material : Aluminium & High grade nylon. Deflection criteria - 337lb applied over an area  $4" \times 4"$ . Deflection not to exceed 0.59" or 1/100 of the span, whichever is the lesser. Net weight :  $5-10^\circ$  9lb/ft |  $10-15^\circ$  9.94lb/ft |  $15-25^\circ$  9.94lb/ft |  $25-35^\circ$  9.94lb/ft



#### **KEE WALK TRAVERSE UNIT**

10' - 0° to 5° - KWM1 | 5' - 0° to 5° - KWM2 | 10' - 5° to 10° - KWM3 5' - 5° to 10° - KWM4 | 10' - 10° to 15° - KWM5 | 5' - 10° to 15° - KWM6 10' - 15° to 35° - KWM7 | 5' - 15° to 35° - KMW8

Pre-assembled in 5' or 10' units. Hinged bracket at rear. Rotating Cam Arm at front. Material: Aluminium & High grade nylon. Deflection criteria - 337lb applied over an area  $4" \times 4"$ . Deflection not to exceed 0.59" or 1/100 of the span, whichever is the lesser. Net weight:  $0.5^{\circ} 5.42$ lb/ft |  $5-7.5^{\circ} 8.16$ lb/ft |  $7.5-12.5^{\circ} 8.61$ lb/ft |  $15-35^{\circ} 9.94$ lb/ft



#### **KEE WALK LONGITUDINAL UNIT**

**10' - Module - KWM9 5' - Module - KWM10** 

Pre-assembled in 5' or 10'. 12 treads per 10' section.

Material : Aluminium & High grade nylon. Deflection criteria - 337lb applied over an area  $4" \times 4"$ . Deflection not to exceed 0.59" or 1/100 of the span, whichever is the lesser. Net weight :  $0-5^{\circ}$  5.86lb/ft



# **Kee Walk Fixing Components**





### **KEE WALK FIXING PACK STEPS/TRANSVERSE (Profile)**

10' - Module - WFP1 Net weight: 10oz 5' - Module - WFP2 Net weight: 9oz

Material: Galvanised steel to BS EN ISO 1461

# **KEE WALK FIXING PACK LONGITUDINAL (Profile)**

10' - Module - WFP3 Net weight: 12oz 5' - Module - WFP4 Net weight: 10oz

Material: Galvanised steel to BS EN ISO 1461

## **KEE WALK FIXING PACK STEPS/TRANSVERSE (Standing seam)**

10' - Module - WFP5 Net weight : 3lb 3oz 5' - Module - WFP6 Net weight : 2lb 4oz

Material: Stainless steel.

# **KEE WALK FIXING PACK LONGITUDINAL (Standing seam)**

10' - Module - WFP7 Net weight : 4lb 9oz 5 - Module - WFP8 Net weight : 3lb 3oz

Material: Stainless steel.

#### **KEE WALK JOINER FIXING - WFP9**

Material: Stainless steel. Net weight: 0.18kg (6oz)

### **KEE WALK FIXING SPARES - WFP10**

Material: Stainless steel. Net weight: 4.05kg (8lb 5oz)



# **Kee Walk System Recertification**

- Periodic inspections by a competent person are recommended by the manufacturer. In UK/Europe these are required under Regulation 5 of the Workplace (Health, Safety & Welfare) Regulations, the Work at Height Regulations.
- The frequency will depend upon the environment, location and usage but should be at least every 12 months.
- Clients should ensure a maintenance schedule of periodic cleaning is in place. Suitable liquid cleaner and water should be applied with a stiff brush to remove debris.

  If installed in a gutter, the walkway can be easily removed to allow routine maintenance.
- Walk and visually inspect the complete installed system in relation to the general client's needs.
- Establish if any modifications and/or additional products are required to reflect any refurbishment requirements or additional plant & equipment which have been installed and require access.
- · Check installation configuration is complete as per the original installation drawing/plan.
- Ensure the system has not been modified or tampered with by unauthorised persons.
- Check all UPVC components are in place and not damaged in any way. If components are damaged then photograph and include in report for remedial works.
- Check all fastenings to ensure they are in place and sufficiently torqued.
- Where applicable, check fixings to walls/structures





**Kee Safety Singapore Pte Ltd** 

38 Ang Mo Kio Industrial Park 2 #01-03, Singapore 569511

Tel.: +65 6385 4166

Email: sgsales@keesafety.com Website: keesafety.sg